

ARTESYN AVO100-48S28B-6L

100 Watts



Advanced Energy's Artesyn AVO100-48S28 series isolated DC-DC converter is designed specifically to provide the main 28 Vdc supply for RF power amplifiers in small-cell, low power telecommunications applications.

SAFETY

- TUV/CE 62368-1
- UL/cUL 60950-1

DATA SHEET

Total Power:

100 Watts

Input Voltage:

36 - 75 V

of Outputs:

Single

Röhs 6/6

SPECIAL FEATURES

- Delivers up to 3.57 A output current
- Ultra-high efficiency 92% typ. at full load
- Excellent thermal performance
- No minimum load requirement
- Basic isolation
- High power density
- Low output noise
- Reflow soldering enabled
- RoHS 6 compliant

ELECTRICAL SPECIFICATIONS

Input specification				
Input range	36 Vdc to 75 Vdc			
Input surge	100 V for 100 mSec			
Efficiency	92%			
Control specification				
Enable	TTL compatible positive or negative enable			
Output specification				
Output voltage	28 Vdc			
Trim range	-64% - +116%			
Output current	3.57 A			
Ripple and noise	30 mV pk-pk nom 200 mV max. pk-pk			
Regulation (total error band)	+/-2% Vout			
Over current protection	6.4 A max. Typ			
Over voltage protection	130% Vout nominal			
Over temp protection	120 deg °C			
Switching frequency	Fixed to 280 kHz			
Isolation voltage	1500 Vdc			
Transient response	130 mV deviation, 100 mSec recovery. 25%-50%-25% load 0.1A/uSec			
UVLO Turn-on UVLO Turn-off	34 Vdc Typical 32 Vdc Typical			

ENVIRONMENTAL SPECIFICATIONS

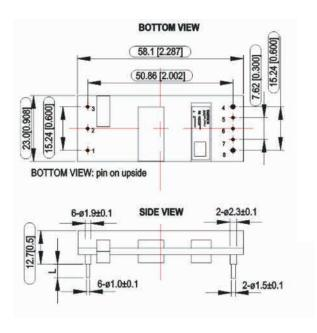
Operating ambient temperature range:	-40 °C to +85 °C	
Storage temperature:	-55 °C to +125 °C	
Humidity:	5% to 95% (non-condensing)	
MTBF:	1.5 Million hours	
RoHS Compliant	RoHS 6 compliant	

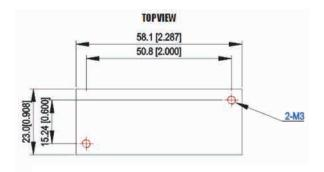


ORDERING INFORMATION

Model number	Description	
AVO100-48S28P-6L	3.8 mm pin length; positive on/off logic; open frame; R6 compliant	
AVO100-48S28-6L	3.8 mm pin length; negative on/off logic; open frame; R6 compliant	
AVO100-48S28BP-6L	3.8mm pin length; positive on/off logic; baseplate; R6 compliant	
AVO100-48S28B-6L	3.8mm pin length; negative on/off logic; baseplate; R6 compliant	

MECHANICAL DRAWINGS



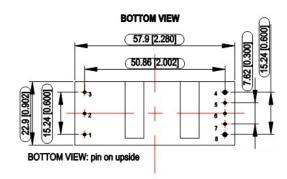


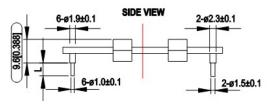
PIN LENGTH OPTION

Device code suffix	L
-4	4.8 mm ± 0.25 mm
-6	3.8 mm ± 0.25 mm
-8	2.8 mm ± 0.25 mm
None	5.8 mm ± 0.25 mm

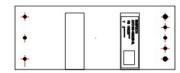


MECHANICAL DRAWINGS





TOP VIEW



UNIT: mm[inch] L=3.8±0.25mm

TOLERANCE: X.Xmm±0.5mm[X.X in.±0.02in.] X.XXmm±0.25mm[X.XX in.±0.01in.]

Notes: Dimensions whitin the box are critical dimensions.

PIN DESIGNATIONS (AVO100-48S28B-6L)

Pin No.	Name	Function
1	V _{in} +	Positive input terminal
2	Remote ON/OFF	ON/OFF control terminal
3	V _{in} -	Negative intput terminal
4	V _o -	Negative output terminal
5	S-	Negative remote sense
6	Trim	Output voltage trim
7	S+	Positive remote sense
8	V _o +	Positive output terminal

Notes

- 1. All specifications are subject to change without notice. Mechanical drawings are for reference only.
- 2. Warranty: 2 years
- 3. Label and logo appearance may vary from what is shown on mechanical drawings.





ABOUT ADVANCED ENERGY

Advanced Energy (AE) has devoted more than three decades to perfecting power for its global customers. AE designs and manufactures highly engineered, precision power conversion, measurement and control solutions for mission-critical applications and processes.

Our products enable customer innovation in complex applications for a wide range of industries including semiconductor equipment, industrial, manufacturing, telecommunications, data center computing, and medical. With deep applications know-how and responsive service and support across the globe, we build collaborative partnerships to meet rapid technological developments, propel growth for our customers, and innovate the future of power.

PRECISION | POWER | PERFORMANCE

Specifications are subject to change without notice. Not responsible for errors or omissions. ©2020 Advanced Energy Industries, Inc. All rights reserved. Advanced Energy®, AE® and Artesyn™ are U.S. trademarks of Advanced Energy Industries, Inc.



For international contact information, visit advancedenergy.com.

powersales@aei.com (Sales Support) productsupport.ep@aei.com (Technical Support) +1 888 412 7832